



What is Power BI? Where is placed? When is useful?



Best ways to start using Power BI



Experience using it and providing consultancy services for Business Users and IT Departments



Time to answer your questions

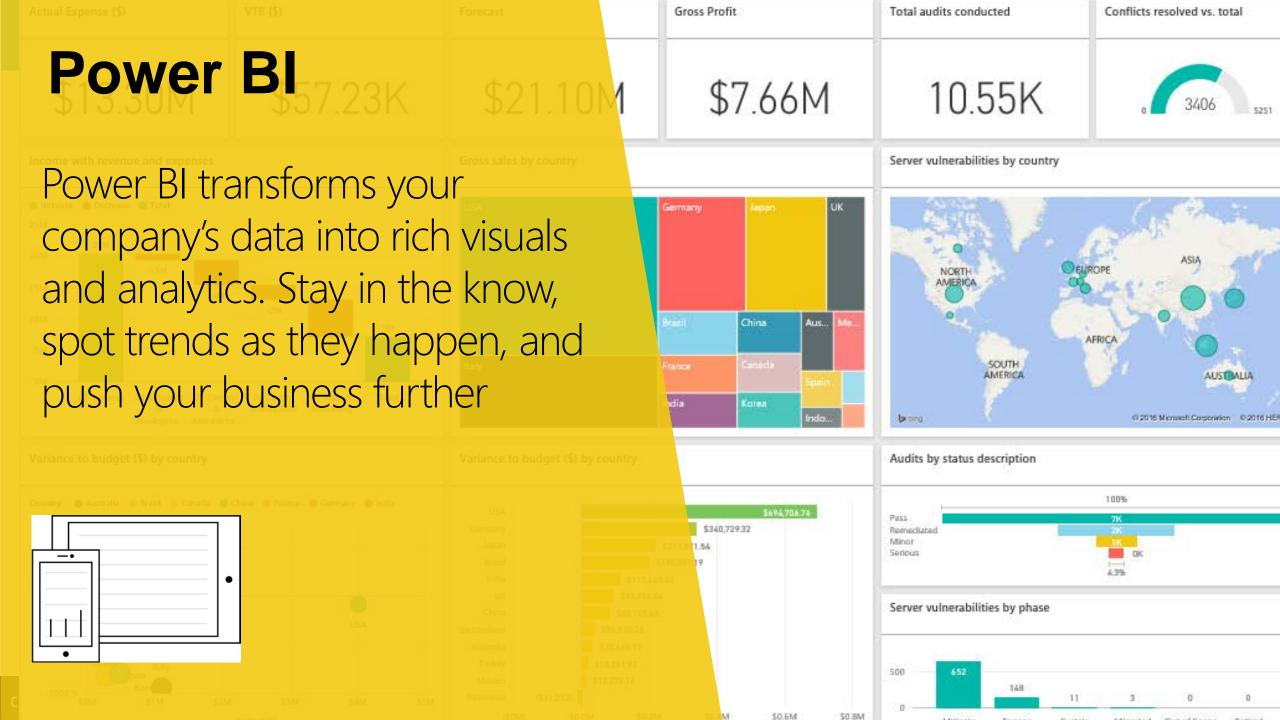
OTHER APPLICATIONS

Power BI as a visualisation tool for other related technologies



http://bit.ly/powerbirocks





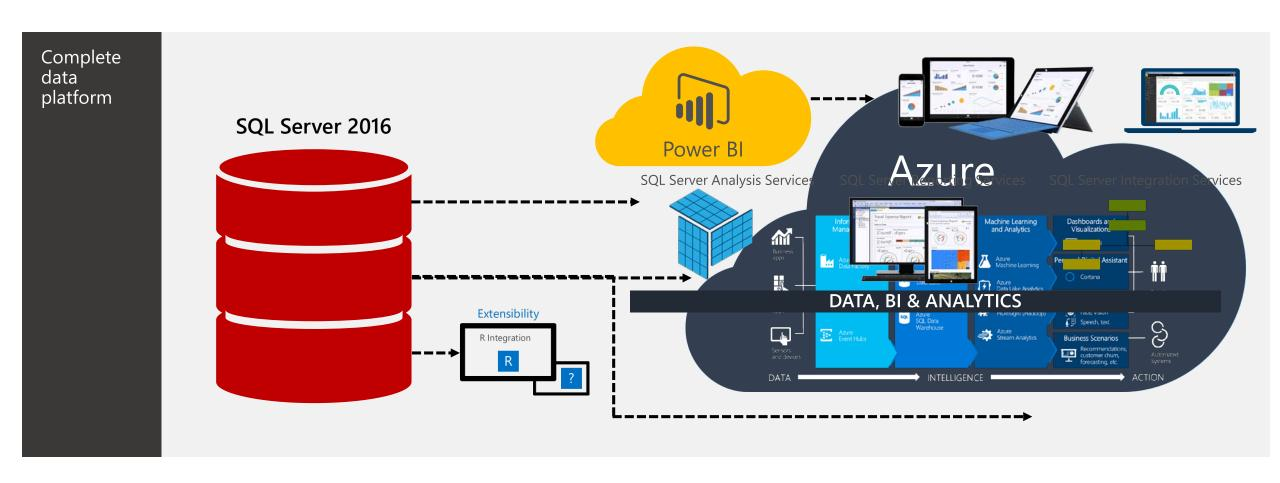
Power BI, a visualization tool

Stored Data

Processed Data

Streaming Data

Evolving data insights and the data platform



Seamless integration with Office 365 and Azure

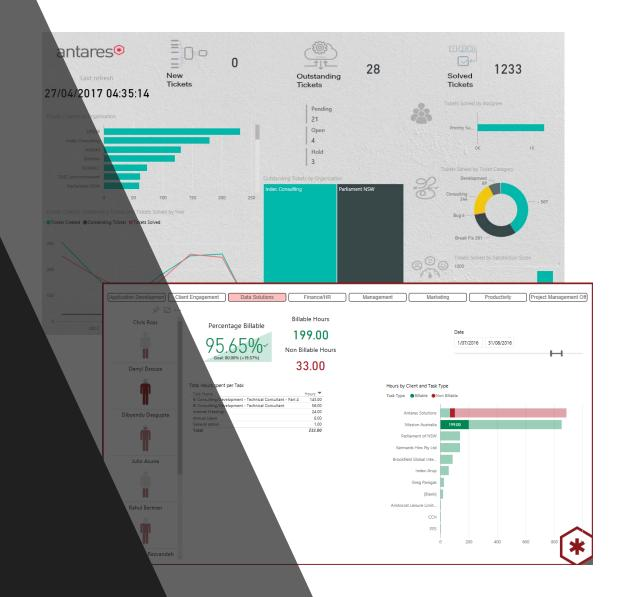


- Team collaboration through support for Office 365 Groups
- Seamless navigation to other workloads in Office 365 and Azure
- Use Excel data and pin live charts to your Power BI dashboards
- → View Excel spreadsheets through support for Excel Online





The Value of Power BI: A Personal Experience





Seamless integration across the Microsoft Data Platform provides quicker and more cost effective deployment for any data project



Data Warehouse



Internet of Things



Big Data



Advanced Analytics



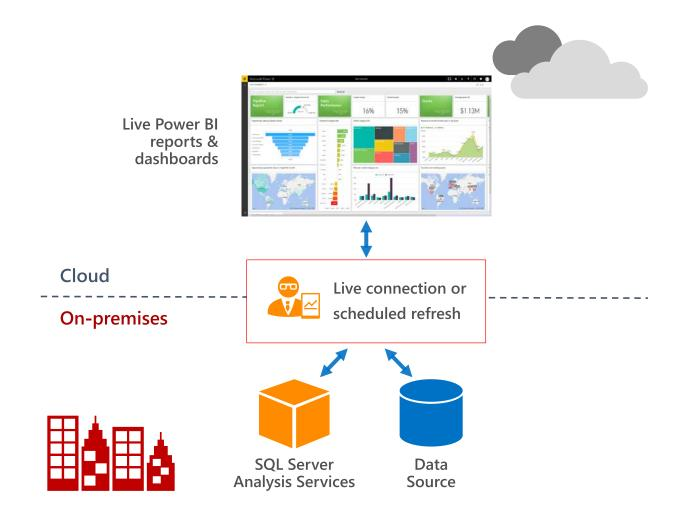




ARCHITECTURE CULTURE A PROCESS

SUCCESS IN DATA AND ANALYTICS

Deploy quickly with a **hybrid** solution



Access on-premises data any way you like



Scheduled refresh



Live connection

Connect to on-premises SQL Server Analysis Services models



Tabular and multidimensional

Data Solutions

Business decision-making is an art based on information, not guesswork



"The Microsoft BI Solution provides a raft of tangible benefits to our business, but the real benefits are the intangible strategic benefits" - Group Manager, Kennards Hire

Data warehouse and Business Intelligence Experts

Strategy & Roadmaps

Microsoft SQL Server*

Big Data

Data Warehousing (xDW)

Antares' DW Framework

Business Intelligence

Data Analytics

Self-Service Analytics

* As a Microsoft Gold Partner, Antares' implementations are based on, but not restricted to the Microsoft BI Toolset (SQL Server)

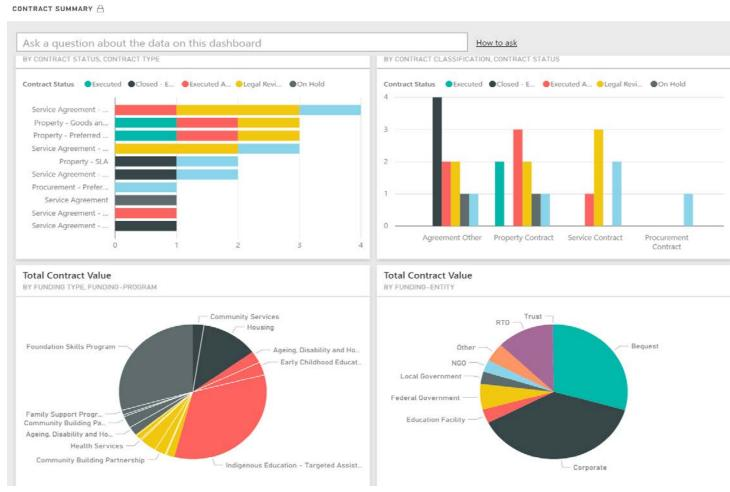
Some of the Benefits

5 day on-site Power BI workshop with key business stakeholders to enable powerful data insights:

- Reduce implementation times for reporting.
- Do it yourself, self-service BI.
- Share your valuable findings with others within your organisation.
- Create **production-ready** reports.

Power BI Quick Start

"You're sitting on a goldmine of data".





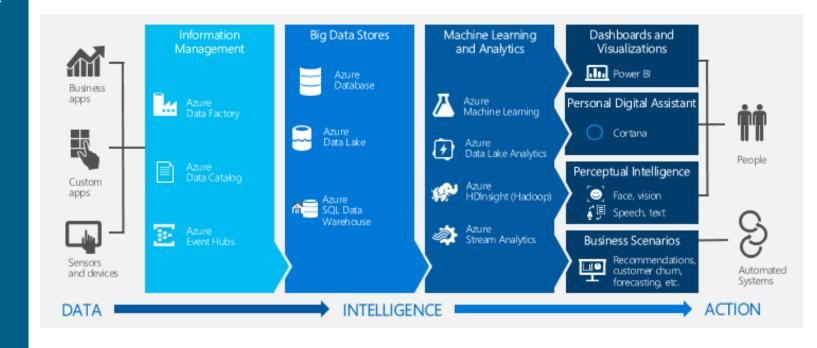
Some of the Benefits

10 day on-site workshop with key business stakeholders to enable powerful data insights:

- Explore new ways to store and process data.
- Get value from both structured and un-structured data.
- Use Machine Learning to gain understanding of your business and take effective actions.
- Create a production-ready data application.

Azure Data Analytics Quick Start

"You're sitting on a goldmine of data. Now it is time to take actions".







Technology is available for everyone. Innovation happens when architecting the solution is done in such a way that the produced value makes our lives easier and us better.



